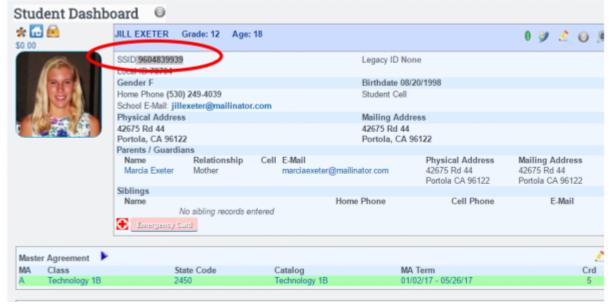
admin, admin essential, student records, calpads, state reporting

# 9th Grade Entry Year: Capturing Information from CALPADS

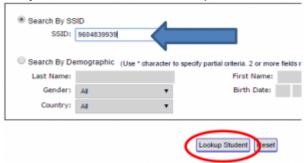
• **Step 1**: In School Pathways, access student dashboard. Copy **SSID**.



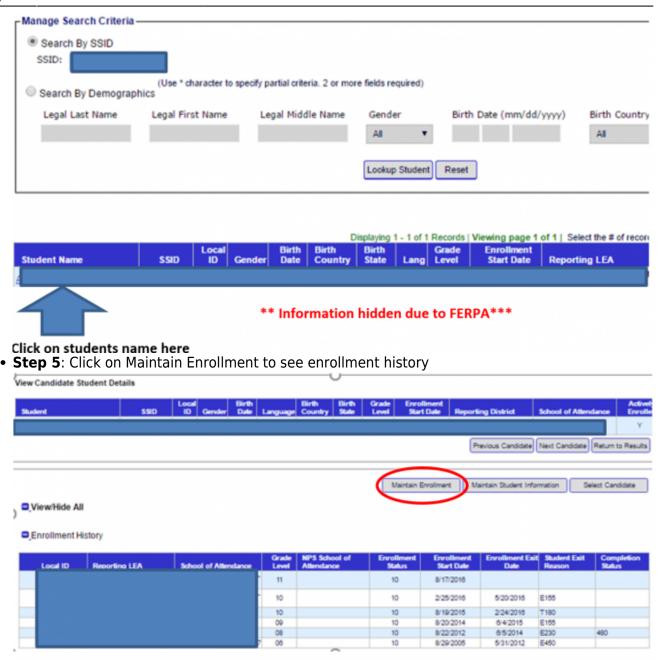
Step 2: In CALPADS, search for the student. SSID Enrollment>Online Maintenance>Search
For Student.



Step 3: Enter SSID and Lookup Student.



• Step 4: Click on Student name to access student information.



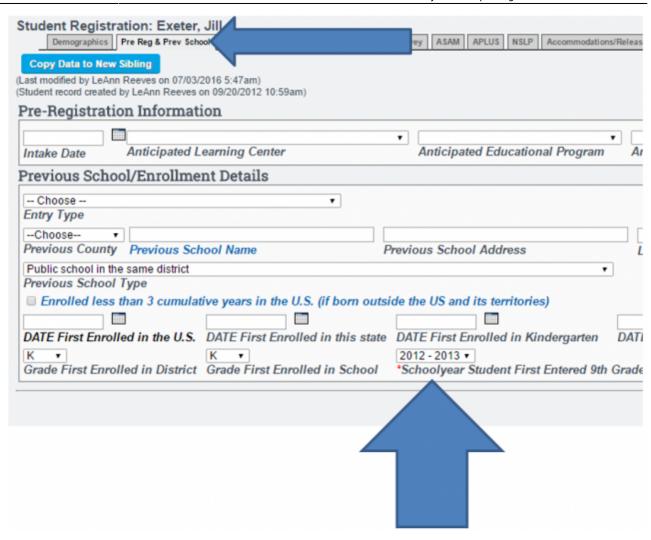
# \*\* Information hidden due to FERPA\*\*\*

Step 6: Find the first ever date enrolled in 9th grade.
 School Enrollment History

Reporting LEA	School Of Attendance	NPS School of Attendance	*Enrollment Status	Grade Level	*Enrollment Start Date	Enrollment End Date	Student Exit Reason	Expected School of Attendance
			10	11	8/17/2016			
			10	10	2/25/2016	5/20/2016	E155	
			-10	10	8/19/2015	2242010	T190	
			10	09	8/20/2014	6/4/2015	E155	>
			10	<b>(2)</b> 08	8/22/2012	8/5/2014	E230	
			10	O 00	8/29/2005	5/31/2012	E450	
			_					

# \*\* Information hidden due to FERPA\*\*\*

• **Step 7**: Access 2nd tab student registration form in SchoolPathways. Enter Schoolyear Student First Entered 9th Grade and save.



## From:

https://schoolpathways.com/knowledgebase/ - School Pathways Knowledge Base

### Permanent link:

https://schoolpathways.com/knowledgebase/doku.php?id=state\_reporting:ninth\_grade\_entry

Last update: 2017/04/05 17:38