admin, portal, logins and security

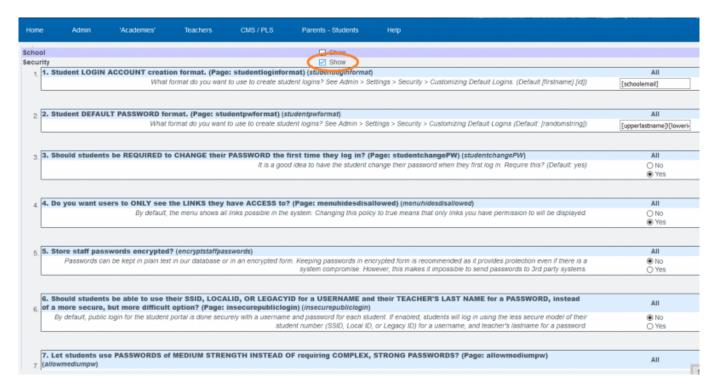
# **Accessing Student Portal Administration**



Always use secure methods of password retrieval and when distributing them to SIS users.

## I. Set Password Policies

- Step 1. Administration» Settings» Policies
- Step 2. Choose the 'security' group
- Step 3. Policy number 7 allows you to decide if you want to require **Strong** security or medium security passwords

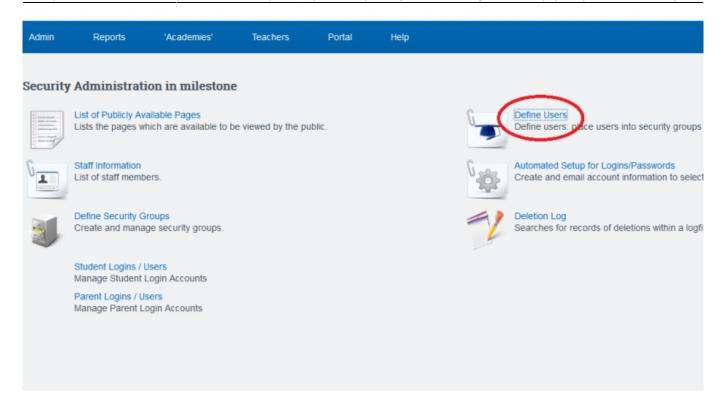


- Step 4. Secure passwords include those that have the following:
  - 8 characters long
  - Have at least one capital letter
  - Have at least one lowercase letter
  - Have at least one number
  - Have at least one symbol (\*&^%\$! etc.)

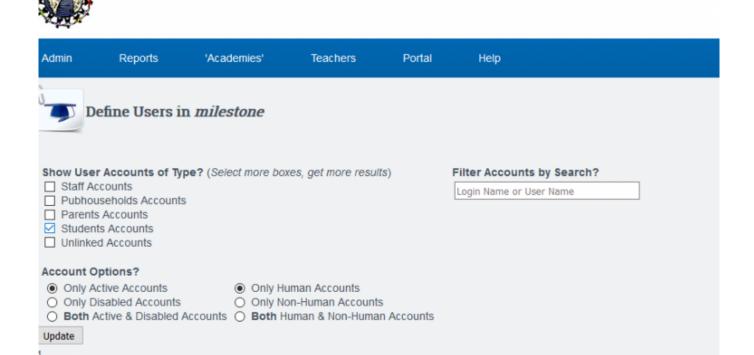
Set the policy and save

#### II. Administration View of Student Passwords

- Step 1. Admin» Settings» Security » Security
- Step 2. Choose Define Users



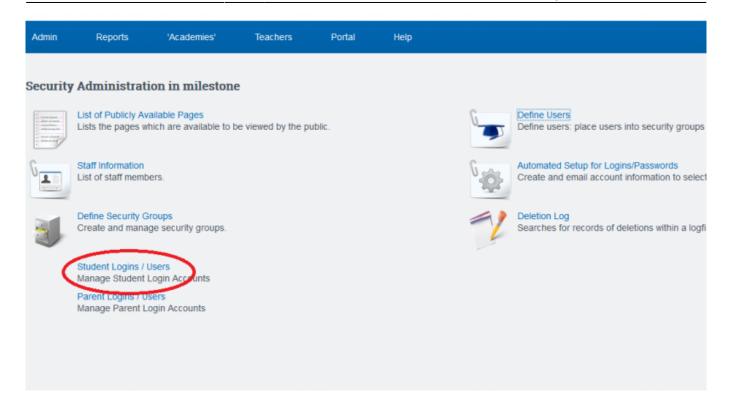
Step 3. Choose the appropriate settings needed



• Step 4. This will generate a list of students to view. Click Set Details to change password, username or account expiration

### **ALTERNATE OPTION**

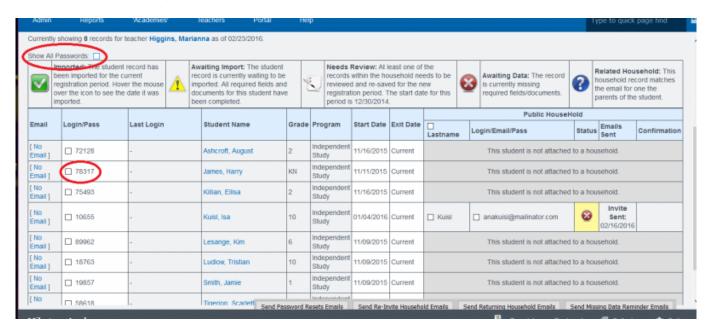
- Step 1 Admin» Security» Security
- Step 2 Choose Student Logins to view user information



# III. Student Login Page

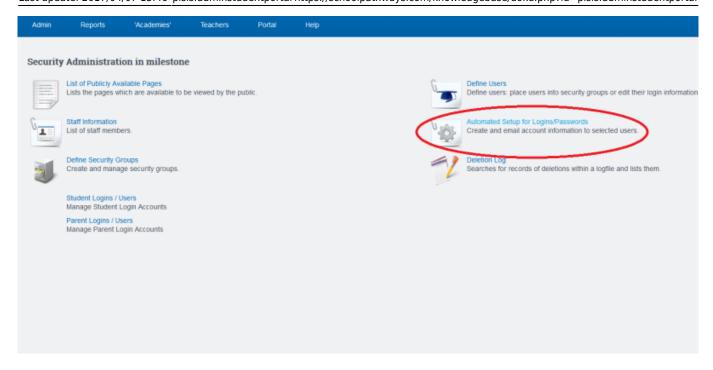
The teachers often are the ones who need access to tell their students the login info.

- Step 1. Go to Teachers» Logins
- Step 2. Check either the box at top to show all passwords or the box next to the individual name to show student password

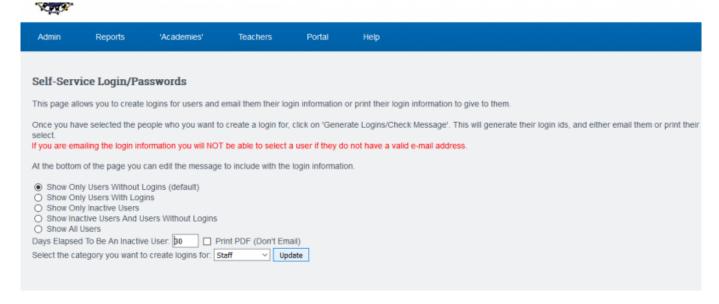


# IV. Automated Setup for Logins/Passwords

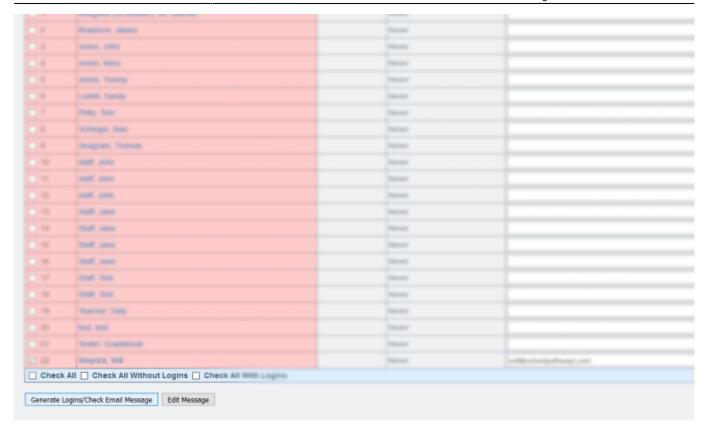
- Step 1. Go to Admin» Settings» Security» Security
- Step 2. Choose Automated Setup for Passwords



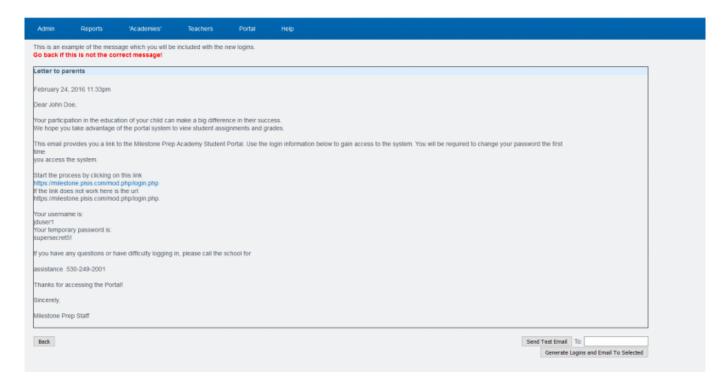
• Step 3. Choose the options appropriate for what you're searching for and click update



- Step 4. Check off users to Generate User Logins for.
- Step 5. Click Generate Logins/ Check Email Message



## • Step 6. Generate Logins and Email to Selected



#### From:

https://schoolpathways.com/knowledgebase/ - School Pathways Knowledge Base

#### Permanent link:

https://schoolpathways.com/knowledgebase/doku.php?id=plsis:adminstudentportal

Last update: 2017/04/07 15:46

6 plsis:adminstudentp			