2025/07/08 16:37 1/5 Loader

admin, student data

Loader



Disclaimer: School Pathways is not responsible for any misuse of this loader feature. If you overwrite student data, you will need to contact us immediately for programmer assistance - the charge to correct errors completed by your staff is \$150 per hour, and a statement of work will need to be signed prior to our programmers recovering your data.

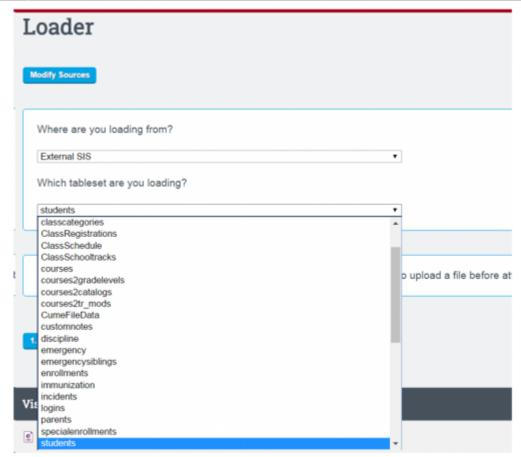


Important Notes:

- One worksheet per loader table
- Files must be saved as a .csv before uploading
- Go to Admin > Loader:



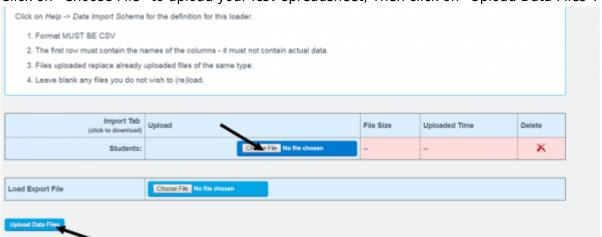
• Choose Where are you loading from (typically External SIS) and the tableset you wish to load:



• Click on 1.Upload:

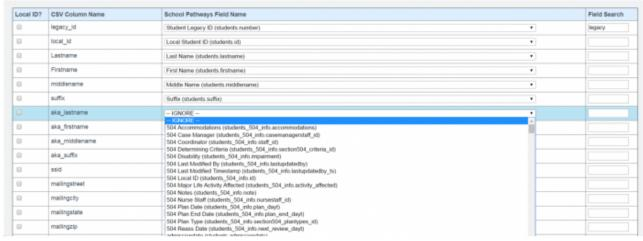


• Click on "Choose File" to upload your .csv spreadsheet, Then click on "Upload Data Files".

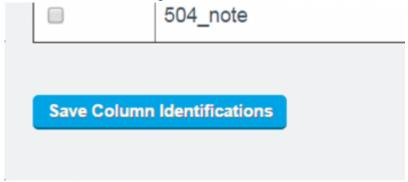


• Match your column names to School Pathways field names (this can also be accessed by click on the 2. Identify Columns tab)

2025/07/08 16:37 3/5 Loader



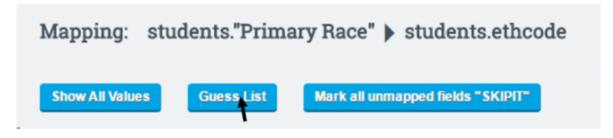
When finished matching, click on "Save Column Identifications"

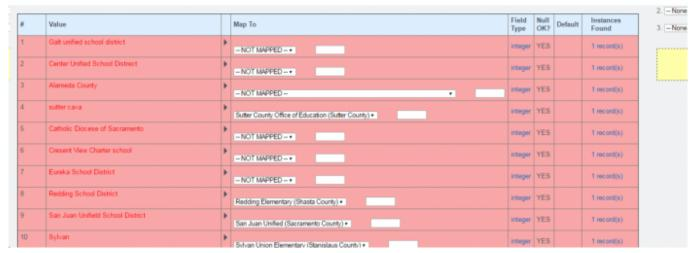


Any field in Red needs something corrected - click on the field name to access the errors:




If the map to value is a dropdown, you can click on "Guess List" to help identify field names quicker:





You can also type into the search box to the right of each map to name to find names:



When finished matching, click on "Save Value Mapping":



The bottom of the page (3. Map Values tab) will show you a summary of what you're mapping to:



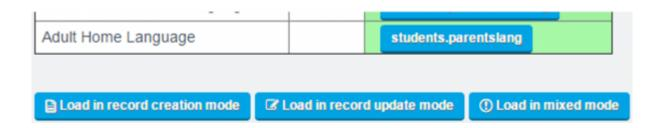
When ready to load, choose one of the following:

1. Load Table in Insert Mode (this is for brand new records only)

2025/07/08 16:37 5/5 Loader

2. Load Table in Update Mode (this is for updating records that are already in the system)

3. Load Table in Mixed Mode (this is if you are loading a mix of updates and new data)



Once the loader has completed, you can check your data in the SIS.

Overview of Loader Buttons:



- **Download:** Click this to download your most recent load.
- **Finalize Import:** If you are loading the same exact data into another scope, you can use the Finalize Import area to pull your files and upload into the new scope.
- Loader Tools: IMPORTANT when you click on any of the tools, they will automatically run. DO NOT use these unless you are absolutely certain you want to run them!

From: https://schoolpathways.com/knowledgebase/ - School Pathways Knowledge Base

Permanent link: https://schoolpathways.com/knowledgebase/doku.php?id=products:admin:loader:loader&rev=1490201385

Last update: 2017/03/22 16:49