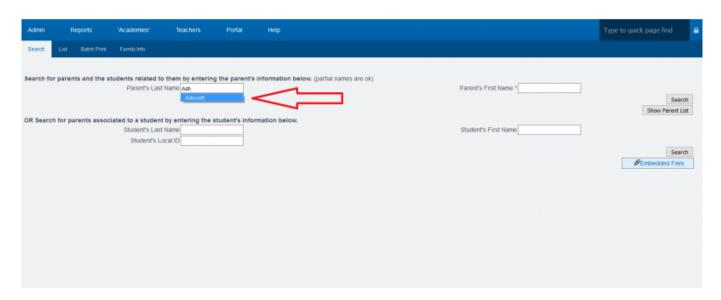
portal, logins and security, admin essential

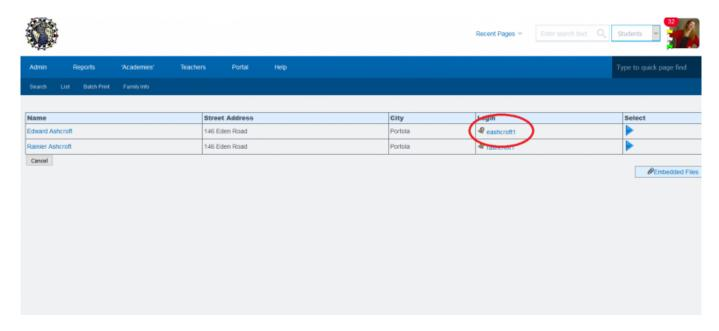
Accessing Passwords for Parents and Students

Parent Logins

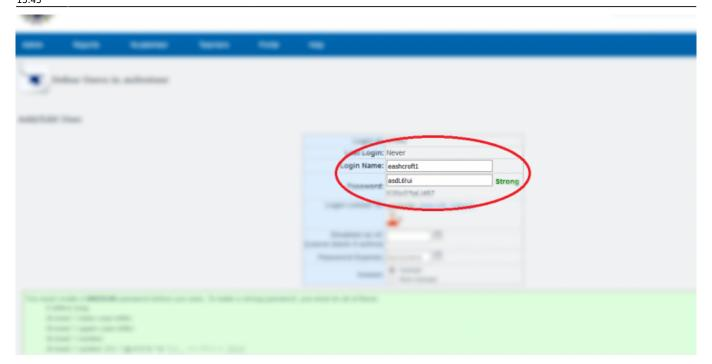
- Step 1. Go to Admin» Parent Info» Find/Add Parents
- Step 2. Search for a parent as shown below



 Step 3. Click on the parent's username to view or change password, username, or expiration for the user

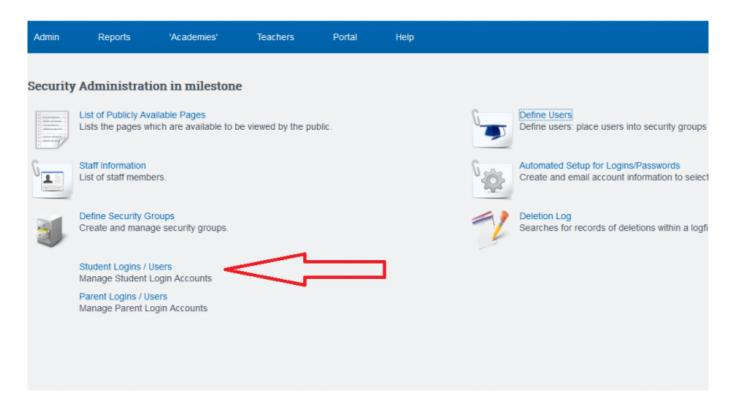


• Step 4. Choose the new password and SAVE



Student Logins

- Step 1. Go to Admin» Settings» Security» Security
- Step 2. Choose Student Logins/Users to view user information



- Step 3. Choose appropriate filters to narrow down criteria and update
- Step 4. Select checkbox at top left corner to reveal the passwords
- Last Updated by Max Williams on 2016/03/07 19:37

From:

https://schoolpathways.com/knowledgebase/ - School Pathways Knowledge Base

Permanent link:

https://schoolpathways.com/knowledgebase/doku.php?id=plsis:accesspasswordsparentsandstudents

Last update: 2017/04/07 15:43